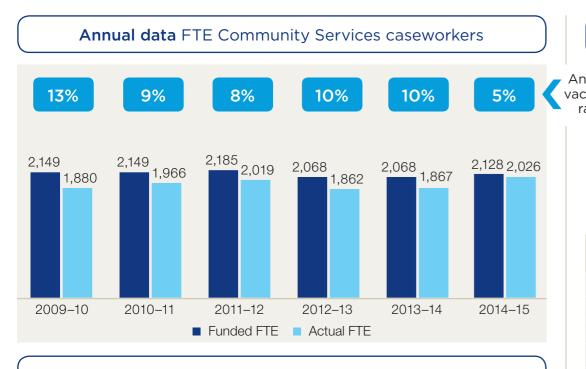
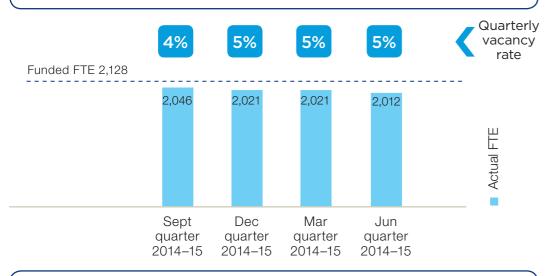


# Community Services Caseworker Dashboard – June 2015 quarter



Quarterly data FTE Community Services caseworkers




Annual data Children & young people at risk of significant harm



nual ancy ate	June quarter 2014/15				1.4.14 – 31.3.15		
	Funded FTE	Actual FTE	Vacancies (number)	Vacancies (%)	No. of children and young people (CYP) in risk of significant harm (ROSH) reports	No. of CYP receiving completed face-to- face child protection response assessment	% of CYP in ROSH reports receiving completed face-to- face child protection response assessment
FACS caseworkers working in districts <sup>1</sup>							
Central Coast	96	90	6	6	4,170	893	21
Far West	18	18	0	0	704	219	31
Hunter New England	304	304	0	0	13,068	3,768	29
Illawarra Shoalhaven	107	96	11	10	4,394	1,036	24
Mid North Coast	76	73	3	4	3,224	881	27
Murrumbidgee	103	104	-1	-1	4,520	1,494	33
Nepean Blue Mountains	126	115	11	9	4,974	883	18
Northern NSW	110	110	0	0	4,096	1,426	35
Northern Sydney	62	55	7	11	2,100	447	21
South Eastern Sydney	84	78	6	7	3,123	766	25
South Western Sydney	223	215	8	4	8,834	1,690	19
Southern NSW	66	54	12	18	2,240	785	35
Sydney	69	69	0	0	2,513	889	35
Western NSW	146	144	2	1	6,039	1,798	30
Western Sydney	159	150	9	6	6,425	1,547	24
Subtotal	1,749	1,675	74	4			
FACS caseworkers in statewide services							
Helpline (CS and DV)	195	181	14	7			
JIRT <sup>2</sup>	95	82	13	14			
Other <sup>3</sup>	89	74	15	17			
Subtotal	379	337	42	11			
Total⁴	2,128	2,012	116	5	73,432	20,495	28

Quarterly data FTE Community Services caseworkers



Key changes since the last dashboard

The caseworker vacancy rate remains unchanged at 5%

An extra 444 children received a face-to-face assessment

> Notes on page 2

# **Explanatory notes**

- 1 FACS caseworkers working in districts - district reflects where the child's case plan is held at the end of the period.
- 2 Joint Investigation Response Team - numbers refer only to FACS caseworkers, not to NSW Health or NSW Police.
- 3 Other includes FACS caseworkers working in Intensive Family Based Services. Metro Intensive Support Specialists, Adoption and Permanent Care Services Branch, Records Access Branch, Integrated Domestic and Family Violence program, Brighter Futures Assessment Unit, KTS Interstate Liaison, and Adoptions and Information Exchange.
- 4 Totals for reports and assessment data includes statewide services such as Joint Investigation Response Team.
- Caseworker numbers reflect frontline caseworkers across all components of the community services spectrum including those working in statutory child protection and out-of-home care. The figures also include casework specialists. The figures do not include management staff associated with caseworkers.
- Figures presented in the dashboard are rounded and this may result in discrepancies between the sums of component items and their totals.
- An additional pool of up to 50 caseworker FTE is available to districts to address short term volatility in demand and local issues that affect workload complexity. These can be accessed by districts as needed, and as such may vary the total funded level of caseworkers from guarter to guarter. These are not reported in the main table of the dashboard. Additional resources are currently allocated to Central Coast, Illawarra Shoalhaven and Northern NSW districts.

#### Actual FTE

The actual FTE refers to the number of full-time equivalent (FTE) employees working as caseworkers for a given reference period excluding those on extended or parental leave or occupying positions funded by specific time limited funding. This is also referred to as the reference FTE (funding) and can be compared to the funded FTE to calculate a vacancy rate.

Actual caseworker FTE as presented on the dashboard includes general frontline caseworkers and casework specialists. The figures do not include management staff associated with caseworkers or caseworkers funded for specific time-limited programs/ projects (such as Keep Them Safe).

Actual FTE is an averaged FTE across the reference period (i.e. year, quarter or month). The annual actual FTE is averaged over the full financial year.

## Casework specialists

Casework specialists provide direct practicebased professional support and development to casework managers and caseworkers. This includes:

- providing specialist advice on case practice matters
- working with caseworkers and managers to develop case practice skills
- undertaking practice and complex case reviews to develop the overall caseworker skill base
- providing expert assistance in aspects of case management in complex or sensitive cases
- acting as a conduit between FACS, community partners and other agencies in respect to FACS directions, current practice, professional support, development and policy.

# Caseworkers

Caseworkers provide community care and protection services by:

- investigating and assessing reports of risk of harm to children
- providing assistance to vulnerable families via prevention and intervention services
- supporting and monitoring children in out-of-home care
- managing crisis situations
- promoting the safe and adequate care and protection of children through appropriate interventions as legislated through the Children and Young Persons (Care and Protection) Act 1988 and departmental policy and procedures.

# CYP

Children and young people

# Children and young people in **ROSH** reports

This is a count of the number of children and young people involved in the ROSH reports received during a period. Where a child or young person receives multiple reports during a period, they are counted only once.

## CSC

There are 82 Community Services Centres (CSCs) across NSW grouped into 15 districts.

#### District

FACS works across NSW through 15 districts which align with NSW local health districts. Districts came into effect from 9 September 2013, when the department moved from seven regions to the district structure to enable more localised planning and decisionmaking, and improved links between service delivery management and frontline staff. Since September 2013, all caseworker data released is based on a district level.

# DV

Domestic violence

#### Face-to-face child protection assessment

This includes completed safety and risk assessments (SARA), risk reassessments, and secondary assessments stage 2 (SAS2).

# FACS

Department of Family and Community Services

# FTE

FTE or full-time equivalent is defined as the equivalent of one position, continuously filled, full-time for the reference period. Total FTE combines all full-time and part-time positions so that a caseworker who works full-time counts as 1 FTE, a person who works half-time is 0.5 FTE, someone who works two days per week is 0.4 FTE and so on.

# Funded FTE

This is the number of FTE caseworkers funded in the FACS budget.

Total funded FTE as presented on the dashboard includes general frontline caseworkers and casework specialists. The figures do not include management staff associated with caseworkers or caseworkers funded for specific time-limited programs or projects.

# **IFBS**

Intensive Family Based Services – crisis intervention services aimed at reducing the risk to Aboriginal and Torres Strait Islander children and young people in high-risk families.

# JIRT

Joint Investigation Response Team - respond to serious child protection reports of children and young people which may involve a criminal offence. It comprises three equal partners, NSW Police, NSW Health and FACS and operates throughout NSW. Only FACS caseworkers are reflected in the dashboard.

# NGO

Non-government organisation

# ROSH

Risk of significant harm

## **ROSH** reports

These are reports received by FACS that meet the risk of significant harm threshold.

# **Glossary of terms**

# Safety and risk assessment (SARA) and risk reassessment

Safety, risk and risk reassessment are three distinct tools used at Community Services Centres by caseworkers. The safety assessment tool is used to determine whether there are any immediate dangers of significant harm to a child and what interventions should be put in place to provide immediate protection. The risk assessment is used to classify families into low, moderate, high and very high risk groups to determine the likelihood of future abuse or neglect to a child. This information is used to guide decisions about whether cases should be opened for ongoing services or not.

The risk reassessment is used periodically to assess any changes to the family's risk level in order to guide decisions about whether the case can be closed or if services should continue.

# Secondary assessment

Procedurally, secondary assessment follows an initial assessment where the outcome is that a child or young person is believed to be at risk of harm and may be in need of care -and protection. The secondary assessment employs the Secondary Assessment Framework. Secondary assessment is usually conducted by the local Community Services Centre or the Joint Investigation Response Team.

# Vacancies

The number of vacancies represents the difference between the funded FTE and actual FTE during the reference period.

# Vacancy rate

The vacancy rate shows the proportion of the funded FTE that are vacant for a given reference period.

Vacancy rate =  $\frac{\text{Funded FTE less Actual}}{100} \times 100$ Funded FTF

The vacancy rates presented in the dashboard may differ from rates published by other sources, including the Auditor-General's Office, due to the use of different methodologies.